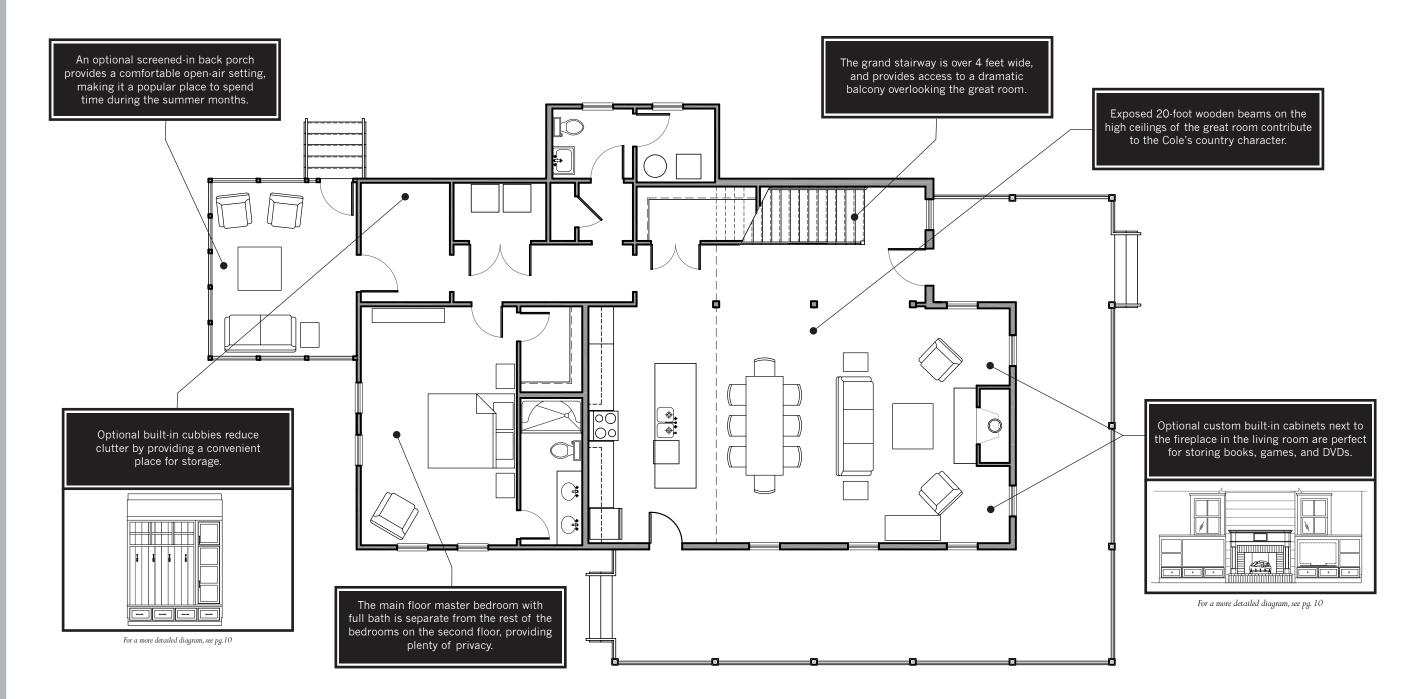
2,811/2,739 Total Square Feet 3 Bedrooms, 3½ Bathrooms

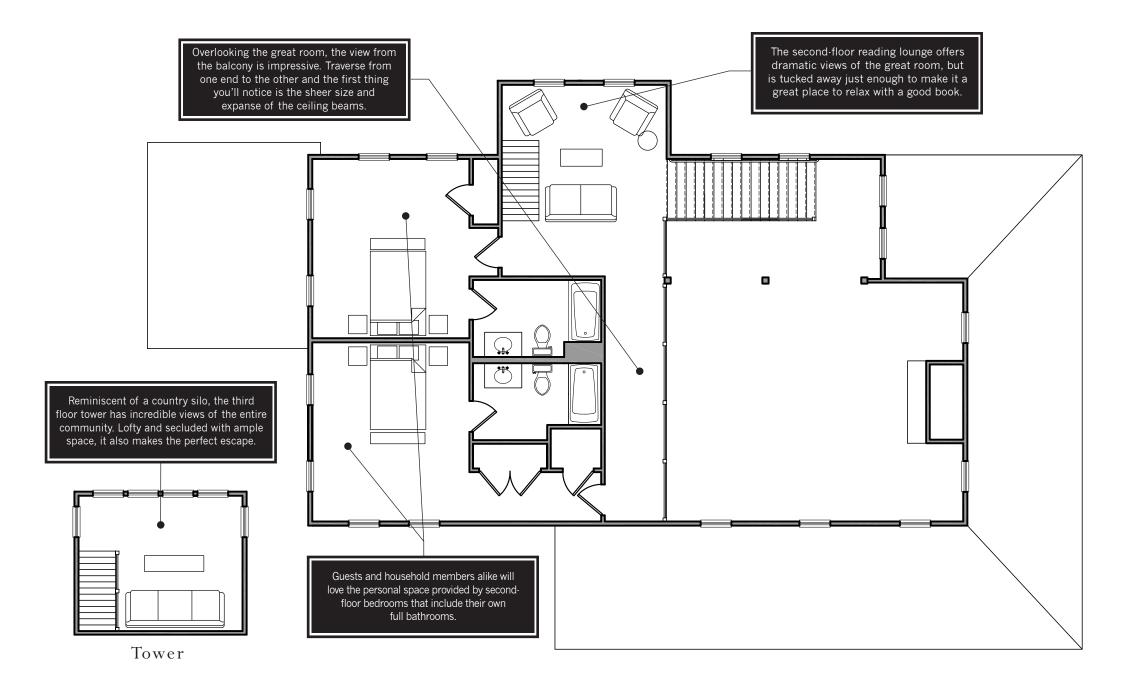






## First Floor Plan Option #1 - 1,684 SF

The appeal of the Cole's expansive front porch isn't easy to leave behind, but holidays and large family gatherings. Located on the first floor, a master bedroom when you do, its immense great room will reward you with an atmosphere you'll with a full bath is separate from the rest of the bedrooms on the second floor, never forget. Dramatic high ceilings with support beams that stretch from floor providing both privacy and easy access to the main living area. to ceiling and a large fireplace all define a grand living space, perfect for festive



# Second Floor Plan Option #1 - 962 SF / Tower 165 SF

comfortable. Just to the left is a balcony that provides an impressive view of of the Cole's most defining features. It's an additional room with many uses. But the great room. Accessible from either side of the balcony are two additional mostly, it's the perfect place to take in views of the entire lakeside community. bedrooms, both offering full baths, making them ideal for mature members of

At the top of the grand staircase is a reading lounge that is both spacious and the family and out-of-town guests. Aside from the great room, the tower is one





Front Elevation Back Elevation

## Exterior Elevation - Option #1

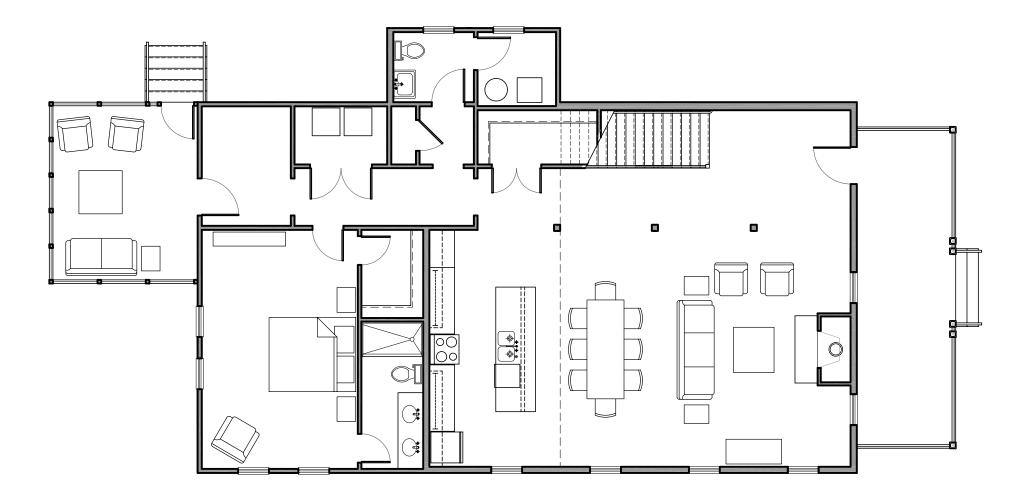
"This home is incredible." "I've never seen anything like it." It takes a truly inspires in many ways. If we had to give it another name we would call it of home. From its sprawling country porch to its epic third story tower, it

special type of home to elicit comments like this, and the Cole is that type the Prairie Mansion. Except to live here, you don't have to be a millionaire.

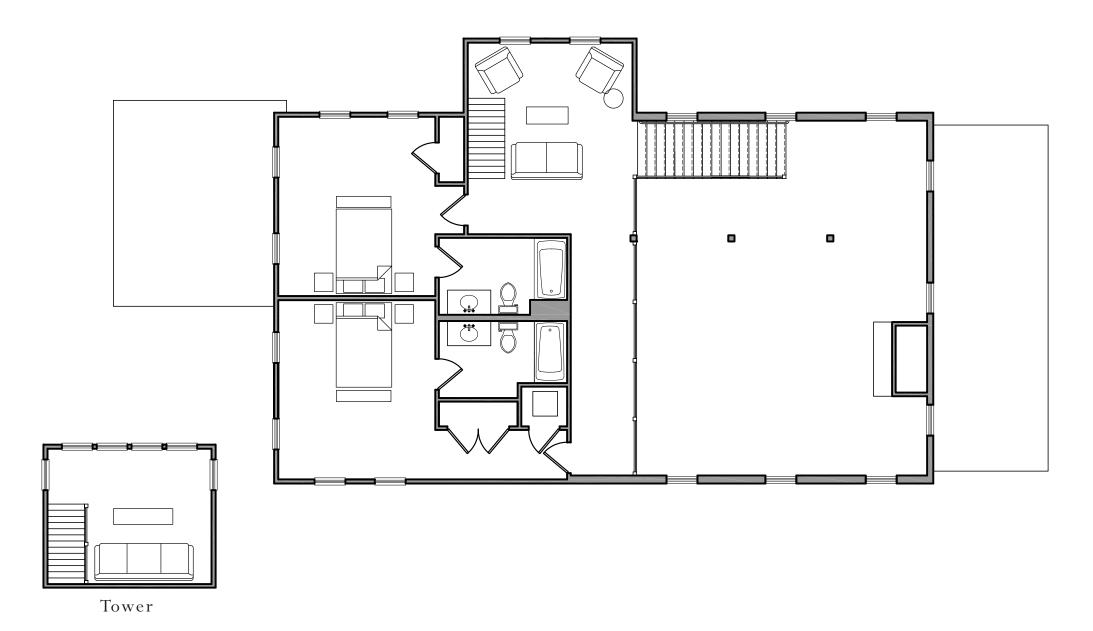


Right Elevation Left Elevation

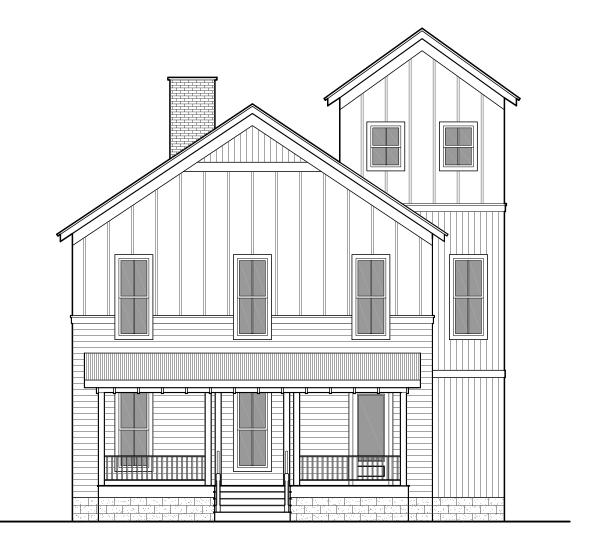
Exterior Elevation - Option #1



First Floor Plan Option #2 - 1,617 SF



Second Floor Plan Option #2-956 SF / Tower 165 SF





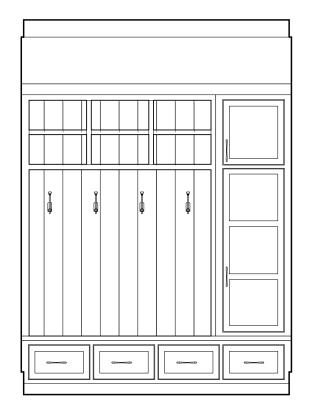
Front Elevation Back Elevation

Exterior Elevation - Option #2



Right Elevation Left Elevation

Exterior Elevation - Option #2



Rear Entry Built-In - Elevation



Fireplace & Cabinetry - Elevation

#### **DESIGN TEAM**

#### Builder

Byron Extraordinary Place, LLC. - Indianapolis, IN

## Architectural & Design Direction

Soucie Horner, Ltd. - Chicago, IL

## Planning

David Oliver - Poundbury, England

## Landscape Architecture

Catharina Malmberg - London, England



www.VillageofByron.com